
The Ultimate Dwarf Hamster Guide for Beginners: A Comprehensive Care Manual

Dwarf hamsters are adorable and endearing creatures that make wonderful companions. They are relatively low-maintenance pets, but they still require specific care to thrive. This guide will provide you with everything you need to know to give your dwarf hamster a happy and healthy life.



DWARF HAMSTER GUIDE FOR NOVICE: A detailed guide to raising dwarf hamsters as pet by Susan Lundy

★★★★ 5 out of 5

Language : English

File size : 144 KB

Text-to-Speech : Enabled

Screen Reader : Supported

Enhanced typesetting: Enabled

Print length : 12 pages

Lending : Enabled



Choosing the Right Breed

There are four main breeds of dwarf hamsters: Roborovski, Chinese, Campbell's, and Winter White. Each breed has its own unique personality and characteristics.

Roborovski hamsters are the smallest of the dwarf hamsters, and they are known for their speed and agility. They are also very social and playful.

- Chinese hamsters are the largest of the dwarf hamsters, and they are known for their gentle and docile nature. They are also very independent and can be housed alone.
- Campbell's hamsters are a popular choice for families, as they are known for being friendly and curious. They are also very active and playful.
- Winter White hamsters are known for their beautiful white coat, which they get from their Siberian ancestry. They are also very friendly and easygoing.

Housing

Dwarf hamsters need a safe and secure place to live. The ideal habitat is a large cage with plenty of space to move around and play. The cage should also have a nesting box, a wheel, and a food and water dish.

When choosing a cage, it is important to consider the size of your hamster. Dwarf hamsters need a cage that is at least 24 inches long, 12 inches wide, and 12 inches high. The cage should also have wire bars that are spaced close enough together to prevent your hamster from escaping.

The nesting box is a place where your hamster can sleep and hide. The box should be large enough for your hamster to fit comfortably inside, and it should be made of a soft material, such as fleece or cotton.

The wheel is an important part of your hamster's cage, as it allows them to exercise and stay active. The wheel should be large enough for your hamster to run comfortably, and it should be made of a solid material, such as metal or plastic.

The food and water dish should be placed in a corner of the cage, away from the nesting box and wheel. The dish should be made of a heavy material, such as ceramic or metal, to prevent your hamster from tipping it over.

Nutrition

Dwarf hamsters are omnivores, which means that they eat both plants and animals. The ideal diet for a dwarf hamster is a mix of commercial hamster food, fresh fruits and vegetables, and occasional live insects.

Commercial hamster food is a good source of essential nutrients, such as protein, carbohydrates, and fats. It is important to choose a hamster food that is specifically designed for dwarf hamsters, as other foods may not contain the right balance of nutrients.

Fresh fruits and vegetables are a good source of vitamins and minerals. Some good choices for dwarf hamsters include apples, bananas, blueberries, carrots, and broccoli.

Live insects are a good source of protein and fat. Some good choices for dwarf hamsters include mealworms, crickets, and dubia roaches.

Health

Dwarf hamsters are generally healthy animals, but they can be susceptible to certain health problems, such as respiratory infections, skin infections, and digestive problems.

It is important to take your dwarf hamster to the vet for regular checkups to ensure that they are healthy. The vet can also help you to identify and treat any health problems that may develop.

Here are some signs that your dwarf hamster may be sick:

- Lethargy
- Loss of appetite
- Sneezing
- Coughing
- Diarrhea
- Vomiting
- Skin irritation
- Bald patches

If you notice any of these signs, it is important to take your dwarf hamster to the vet as soon as possible.

Grooming

Dwarf hamsters are relatively low-maintenance animals, but they still need to be groomed regularly.

The most important part of grooming your hamster is to keep their fur clean. You can do this by brushing their fur with a soft brush once or twice a week.

You should also trim your hamster's nails regularly. You can do this by using a pair of nail clippers that are designed for small animals.

It is also important to check your hamster's ears and teeth regularly. The ears should be clean and free of any discharge. The teeth should be a healthy yellow color and should not be overgrown.


Behavior

Dwarf hamsters are curious and playful creatures. They love to explore their surroundings and play with toys.

Here are some of the most common behaviors that dwarf hamsters exhibit:

- Bathing: Dwarf hamsters are very clean animals, and they love to bathe in sand. You can provide your hamster with a sand bath by placing a shallow dish of sand in their cage.
- Burrowing: Dwarf hamsters are natural burrowers, and they love to dig and create tunnels. You can provide your hamster with a digging box by filling a container with a few inches of sand or potting soil.
- Climbing: Dwarf hamsters are also good climbers, and they love to explore their surroundings from a high vantage point. You can provide your hamster with a climbing structure by placing a few pieces of wood or cardboard in their cage.
- Chewing: Dwarf hamsters are also known for their chewing habits. They love to chew on toys, food, and even their cage bars. It is important to provide your hamster with plenty of chew toys to help keep their teeth healthy.

Dwarf hamsters are wonderful companions that can bring years of joy to your life. By providing them with the proper care and attention, you can ensure that your dwarf hamster lives a long and healthy life.



DWARF HAMSTER GUIDE FOR NOVICE: A detailed quide to raising dwarf hamsters as pet by Susan Lundy

★★★★ 5 out of 5

Language : English

File size : 144 KB

Text-to-Speech : Enabled

Screen Reader : Supported


Enhanced typesetting : Enabled

Print length : 12 pages

Lending



: Enabled



Unlocking the Intricate Nexus: The Globalization and the Environment Reader

In an era marked by rapid globalization, the intricate relationship between human activities and the environment has become increasingly apparent. 'The...



Last Summer at the Golden Hotel: A Captivating Journey of Mystery, Romance, and Redemption

Synopsis: A Transformative Summer at the Golden Hotel Step into the heart of Last Summer at the Golden Hotel, a captivating novel that unveils the transformative...