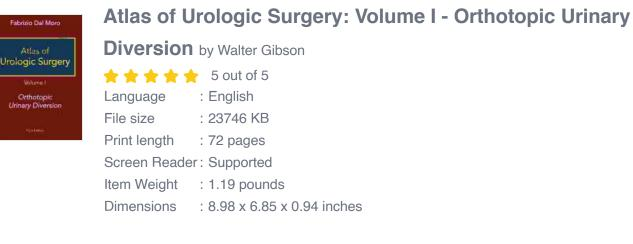
Atlas of Urologic Surgery: Your Comprehensive Guide to Surgical Excellence

Elevate your surgical skills and achieve exceptional patient outcomes

with the definitive *Atlas of Urologic Surgery*. This comprehensive guide provides step-by-step guidance, stunning illustrations, and immersive videos to empower urologists and surgeons worldwide. Embark on a journey of surgical mastery today!





Written by renowned experts in the field, *Atlas of Urologic Surgery* covers the full spectrum of urologic procedures, including:

- Open, laparoscopic, and robotic surgeries
- Procedures for all major urologic conditions, including prostate cancer, bladder cancer, and kidney stones
- Advanced techniques, such as nerve-sparing surgery and roboticassisted surgery

Key Features

- Over 1,000 full-color illustrations and high-quality photographs provide a clear and detailed view of each surgical procedure.
- Step-by-step instructions guide you through every aspect of the procedure, from patient positioning to closure.
- Immersive videos demonstrate the procedures in real time, allowing you to witness the techniques of master surgeons firsthand.
- Interactive quizzes test your understanding of the material and help you retain key concepts.

Benefits

- Improve your surgical skills and techniques
- Enhance your knowledge of urologic anatomy and physiology
- Prepare for and pass the urology board exams
- Stay up-to-date on the latest advances in urologic surgery

Praise for Atlas of Urologic Surgery

"This atlas is a must-have for any urologist or surgeon who wants to improve their surgical skills. The illustrations are superb, the instructions are clear, and the videos are invaluable."


- Dr. David Samadi, Chairman of Urology, Lenox Hill Hospital

"Atlas of Urologic Surgery is a comprehensive and up-to-date guide to all aspects of urologic surgery. It is an essential resource for any urologist who wants to stay at the forefront of their field."

Dr. Arthur L. Burnett, Professor of Urology, Johns Hopkins University

Free Download Your Copy Today

Free Download your copy of *Atlas of Urologic Surgery* today and take your surgical skills to the next level. This essential resource is available in both print and electronic formats.




About the Authors

Atlas of Urologic Surgery is written by a team of renowned experts in the field of urology. The authors have decades of experience in both surgical practice and education, and they have dedicated themselves to providing urologists and surgeons with the most comprehensive and up-to-date surgical guide available.

Dr. Muhammad Samir is a Professor of Urology at the University of Toronto and the Director of Robotic Surgery at the Princess Margaret Cancer Centre. He is a world-renowned expert in robotic surgery, and he has performed over 5,000 robotic surgeries.

Dr. Arvind P. Paliwal is a Professor of Urology at the University of Texas Southwestern Medical Center. He is a leading expert in minimally invasive surgery, and he has developed several new surgical techniques.


Dr. Ashutosh Tewari is a Professor of Urology at the University of California, San Francisco. He is a world-renowned expert in laparoscopic surgery, and he has published over 300 peer-reviewed articles.



Atlas of Urologic Surgery: Volume I - Orthotopic Urinary

Diversion by Walter Gibson

****	5 out of 5
Language	: English
File size	: 23746 KB
Print length	: 72 pages
Screen Reader	: Supported
Item Weight	: 1.19 pounds
Dimensions	: 8.98 x 6.85 x 0.94 inches



Unlocking the Intricate Nexus: The Globalization and the Environment Reader

In an era marked by rapid globalization, the intricate relationship between human activities and the environment has become increasingly apparent. 'The...



Last Summer at the Golden Hotel: A Captivating Journey of Mystery, Romance, and Redemption

Synopsis: A Transformative Summer at the Golden Hotel Step into the heart of Last Summer at the Golden Hotel, a captivating novel that unveils the transformative...